Towards GPU Utilization Prediction for Cloud Deep Learning

Gingfung Yeung Damian Borowiec Adrian Friday Richard Harper Peter Garraghan

Lancaster University

Abstract

Understanding the GPU utilization of Deep Learning (DL) workloads is important for enhancing resource-efficiency and cost-benefit decision making for DL frameworks in the cloud. Current approaches to determine DL workload GPU utilization rely on online profiling within isolated GPU devices, and must be performed for every unique DL workload submission resulting in resource under-utilization and reduced service availability. In this paper, we propose a prediction engine to proactively determine the GPU utilization of heterogeneous DL workloads without the need for in-depth or isolated online profiling. We demonstrate that it is possible to predict DL workload GPU utilization via extracting information from its model computation graph. Our experiments show that the prediction engine achieves an RMSLE of 0.154, and can be exploited by DL schedulers to achieve up to 61.5% improvement to GPU cluster utilization.

1 Introduction

Deep Learning (DL) has begun to make significant impact across many fields of computing. Growth in volumes of data, in the complexity of model usage, as well as innovations in DL architectures have all led to increasing practitioner demand. This in turn has resulted in new ways of satisfying this demand including, for example, exploiting compute accelerators such as Graphic Processing Units (GPUs) for *training* and *inference* computation [1–3]. Prominent cloud providers now provision GPU¹ cluster resources as part of their IaaS [4–7]. An important goal for such services is ensuring specified Service Level Agreements (SLA) and Quality of Service (QoS) are met in a resource-efficient manner [8,9].

Efforts to ensure SLA and QoS guarantees for cloud-based DL often result, however, in considerable GPU under-utilization [10,11]. This is because orchestration frameworks such as Kubernetes [12] or YARN [13] prohibit explicit GPU

sharing for workloads, including those for DL. Such underutilization *decreases* resource-efficiency as well as service availability, requiring additional expensive GPU devices to address the demand.

Numerous approaches have been proposed to improve GPU resource-efficiency. These include exploiting workload performance metrics such as execution time [8, 10, 14], communication [15, 16], and GPU utilization patterns [17–19]. These information allow providers to make high-quality cluster scheduling decisions to address issues such as interference between co-located workloads, network latency and resource under-utilization. Since GPU rental can be expensive², it is also beneficial for consumers to understand GPU utilization requirements of their DL workloads *prior to execution* to determine potential cost. As such, understanding DL workload has been identified as an important topic for designing resource-efficient cloud-based DL systems [21–23].

A challenge confronting resource-efficient cloud-based DL, though, is that current approaches to obtain the GPU utilization of DL workloads are *reactive*, i.e. online workload profiling is undertaken *during* execution. Online profiling entails executing every unique submitted DL workload within an isolated GPU (or entire machine) ensuring accurate metric collection [14, 24], and often exploits stress testing using micro-benchmarks to identify bottlenecks [18]. Such reactive profiling approaches results in both reduced service availability and resource-efficiency due to the necessity for dedicated unreserved devices. This is particularly important due to the growing trend of AutoML, where DL workloads are of different configurations and/or model architecture [10].

An alternative and potentially more efficient approach is instead to *proactively predict* DL workload GPU utilization *prior to execution*. However, no work yet exists capable of doing so rapidly or accurately; such prediction is difficult when considering diverse DL model architectures, DL frameworks (differing graph optimizations), datasets, and hardware heterogeneity—all which alter GPU utilization patterns.

¹A vast majority of DL workloads utilize NVIDIA GPUs, which we refer to as GPUs unless otherwise stated.

²As of March 2020, rental cost an AWS P3 instance with 8 x NVIDIA V100 GPUs is \$25/h [20]

In this paper, we have designed a GPU utilization prediction engine for heterogeneous DL workloads. In contrast to current approaches, our prediction engine *proactively* provides estimated values of *unseen* workloads based on historical profiles which can be used by DL cluster schedulers to reduce performance interference between workloads to increase resource efficiency as depicted in Figure 1. Our research contributions are specifically:

- We identify relevant DL model features (Floating Point Operations Per second (FLOPs), number of convolution layers, and input data size from DL workload computation graphs) that can be used to proactively predict GPU utilization without a need for online profiling. We show that DL workload GPU utilization can be predicted with an RMSLE of 0.154.
- We demonstrate empirically that the prediction engine when integrated into a DL cluster scheduler supporting co-location can minimize performance interference due to GPU over-allocation, achieving up to 61.5% increase in GPU cluster utilization and up to 33.6% makespan reduction over existing approaches.

2 Background

Understanding and achieving high resource utilization for heterogeneous workloads (including DL) in cloud computing is an important topic [8, 10, 14, 18, 24–37].

DL workload are represented as Deep Neural Networks (DNN) as a Directed Acyclic Graph (DAG) or computation graph in execution. Each graph node is an operation (i.e. layer), containing parameter information and has access to its predecessor and successor. Since model parameters are typically stored as floating point values, larger models result in a higher number of Floating Point Operations (FLOPs), and increased GPU device memory requirements. It has recently been shown that increasing DNN model depth and width improves accuracy in DL [38,39]. For example, in the ImageNet image classification challenge, the ResNet50 model with 4.1 GFLOPS and EfficientNet-B7 with 37 BFLOPs, achieved 93.0% and 97.1% Top-5 accuracy, respectively.

GPUs are well-suited for DL computation due to their ability to perform iterative matrix multiplication, utilizing thousands of processing units, where a group of processing units is referred to as a *Streaming Multiprocessor* (SM). SM executes *kernels* in Single-Instruction-Multiple-Thread (SIMT) paradigm³, hence each kernel defines the number of threads required, which are called *thread blocks*. Each thread block is composed of a number of *warps*⁴, where each warp contains 32 threads [40]. Thus, a complex DL model with a large number of layers (i.e. kernels), results in a significant amount of

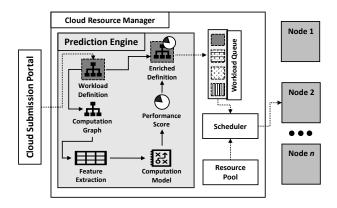


Figure 1: Proposed GPU utilization prediction engine deployed within a cloud resource manager

computation performed by the GPU processing units, driven by the number of FLOPs.

GPU utilization is known to be non-trivial to calculate [41]. To determine how the GPU is utilized during kernel execution, users can obtain relevant metrics from an NVIDIA System Management Interface (nvidia-smi), and through this observe the GPU and Memory utilization. GPU utilization is defined as the percentage of time over the past sample period that one or more kernels are executed on the GPU. Whereas *Memory utilization* is defined as the percentage of time over the past sample period that global (device) memory was read from or written to. Although both measurements are not the actual utilization of the SM core (chip area containing the floating-point, integer and tensor units⁵), nor the amount of read/write bytes from device memory and caches, they are a good estimate of the amount of warps required to keep the GPU busy. Thus, recent online profiling approaches use one or more of these metrics for decision making [10, 19, 37].

GPU profiling is performed by executing workload on a dedicated GPU located in an isolated machine [14, 18, 24], with various device metrics obtainable by profiling tools⁶. Profiling can be categorized as one of two types: *Coarse grained profiling* obtains the number of kernels, kernel configuration, GPU/memory utilization, and kernel execution time. Based on our own experimentation, obtaining a good coarse grained profile requires several minutes of profiling depending on workload. *Fine-grained profiling* requires accessing hardware performance counters per kernel including SM Efficiency, Achieved Occupancy and Bytes read/write from DRAM. This method is more intensive, and based on our experiments, minutes to hours of profiling may be required depending on the metrics measured and workload complexity.

³Kernel—In this context, GPU implementation of DNNs operations

⁴A warp is the basic scheduling unit within an Nvidia GPU.

⁵Compute Capability >= 7.0

⁶For Nvidia profiling: NVIDIA NSight Systems, NVIDIA NSight Compute and NVProf

Architecture	Permutations
MobileNetV2 [42] ResNet [43] GoogLeNet [44] VGGNet [45] ResNeXt [46] SqueezeNetV1 [47] DenseNet [48]	[default, channel: 2 ^{i_{0n}}] [18, 34, 50, 18 - bottleneck], [default] [19] [11 - cardinality: 2, width :16] [1.0] [121, 161, 169]
ShuffleNetV2 [49] MNASNet [50] PyramidNet [51] DualPathNetwork [52]	[0.5, 1.0, 2.0] [0.5, 1.0, 1.3], [depth: [48,84], alpha: [66,110]], [92, blocks: [2,2,2,2]]
Transformer [53] LSTM [54]	emb/hidden: [64, 128], atten _{head} : 4 emb/hidden: [64, 128], layers: [1, 2] bidirectional

Table 1: Analyzed DL models. Datasets Cifar10 [55], WikiText2 [56] and news commentary v14 en-zh [57] were used for CV and NLP domains. NLP dataset sentence length was set as 200, and vocabulary 10000 with batch sizes [16,32,64]. CV model batch sizes set as [64, 128, 256, 512]

3 Related Work

Many existing cloud DL systems already profile workload to improve resource-efficiency, obtaining metrics such as training progress [58], workload communication distribution [15, 16] and workload execution time [8, 59]. In terms of profiling GPU utilization, Gandiva [10] focuses on DL workload time-sharing on GPUs, and conducts online workload profiling within isolated machines to determine suitable colocation and migration strategies. Thinakaran el al. [37] also conduct online workload profiling on isolated machines for co-location strategies to harvest under-utilized resources. Xu et al. [19] leverage characteristics of virtualized GPUs, and propose an interference-aware scheduler. It exploits workload usage patterns such as GPU, memory, and vCPU utilization obtained from isolated profiling, to predict performance slowdown from co-located DL workloads. Wang et al [22] obtain DL workload features and infrastructure features to decide a training regime (AllReduce, Parameter server/worker). Qi et al [60] is the closest to our work, where they utilize model and device features, and profile per-layer execution time to predict overall training time.

4 Characterizing DL Utilization

To create our prediction engine, it is first necessary to study the relationship between DL workload characteristics and GPU utilization. We have profiled 13 prominent computer vision (CV) and natural language processing (NLP) models architecture ⁷, including convolution neural networks (CNNs) and recurrent neural networks (RNNs), with varying config-

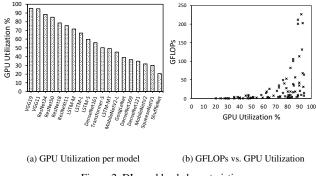


Figure 2: DL workload characteristics

urations including mini-batch sizes, hidden dimensions and number of layers, as shown in Table 1. We attempted to capture as many unique DL models configurations as possible within the memory constraints of our GPU devices, resulting in a total of 81 different DL workloads executed.

Micro-benchmarks were conducted using a dedicated machine with 4 x Nvidia GeForce 1080 GPUs and Intel i7-6850K CPU. We used Nvidia Docker 2 container runtime, CUDA Toolkit 10.0, cuDNN 7.5, and PyTorch 1.1 DL Framework [63]. All micro-benchmarks were executed in isolation and ran multiple times to ensure metric consistency, with metrics collected using nvidia-smi.

Figure 2a depicts the GPU utilization of micro-benchmark models, with DL workload ranging between 20 - 90% GPU utilization for their default parameter configurations, and batch size at 64 and 16 for vision and language models respectively. It is observable that model complexity relates to higher GPU utilization, particularly FLOPs⁸, as shown in Figure 2b. There exist several models with *low FLOPs and high GPU utilization*, which we postulate is likely resultant of model architectures producing high number of intermediate feature maps (e.g ResNet). These findings are supported by prior studies in the field of neural architecture search and model compression [38, 42, 64, 65].

DL models with greater complexity in terms of FLOPs and high number of feature maps, result in more kernels launched and longer kernel execution time. We show the difference between two models in a 30ms period as shown in Figure 3a extracted via Nvidia Nsight System. We also conducted experiments within two different GPU architectures - Pascal (1080) and Turing (2080) - with the same workload parameters, and observed that they follow the similar utilization proportions with Pascal exhibiting higher utilization as shown in Figure 3b. We intend to investigate further with different hardware architectures. Based on these observations, it appears possible to exploit DL model architecture structure to predict GPU utilization.

⁷Models obtained from github: pytorch/vision, kuangliu/pytorch-cifar dyhan0920/PyramidNet-PyTorch [61], allenlp/allennlp [62]

⁸calculated with respect to input data size

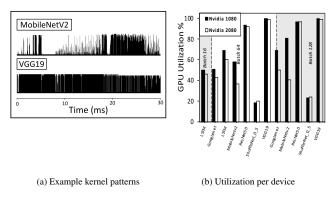


Figure 3: DL workload utilization

5 Prediction Engine

Overview. Our prediction engine extracts key DL workload features described in Table 2 via a process⁹ that iterates through the DL model as shown in Figure 4. These features are normalized and provided as numerical inputs to a machine learning model. It requires an offline training stage on historical DL workload profiles. Such profiles can be acquired via developers running benchmarks or DL workloads momentarily being the sole occupant of a GPU device, which we believe provides advantages over - and can be combined with - existing reactive approaches [10, 19, 37], as after successful model training, there is no need for isolated profiling for unique DL workload entering the system. The machine learning model can be periodically retrained after collecting additional profiles.

Feature	Description	
Conv. Layers	No. of convolution layers	
Linear Layers	No. of linear layers	
Activations	No. of activation functions	
Other Layers	No. of other NN layers	
Model Size (MB)	Size of the NN model in megabytes	
GFLOPs	Number of floating-point operations	
Batch Size	Size of the dataset mini-batch	

Table 2: Selected DL model features for GPU utilization prediction

Features. The prediction engine iterates through the model and calculates the FLOPs for each operation based on its inputs, output shape, and parameters. For example, a standard general matrix multiplication in FLOPs is calculated by *inputs shape* \times *outputs shape* \times *batch size*. Note that we modeled LSTM cell as two linear layers, as they perform matrix multiplication between the cell weights and inputs (e.g.

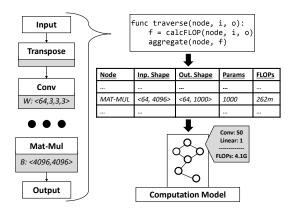


Figure 4: Model graph FLOP characterization

input embedding, hidden states). Once the inputs are split into gates, gate computation can be modeled as activations. Finally, we counts the number of layer types. We believe that these features are sufficient due to their prominence within all current vision and language models.

Model Training. 81 samples of features and utilization profiles were derived from experiments in Section 4, and is of similar size comparable to prior work [19]. The training procedure consists of: 1) Random shuffling and splitting samples into 80% training and 20% testing sets. 2) Applying established regression models on training set to investigate prediction effectiveness - we perform naive grid search on each regressor to train the model with 5-fold cross validation to find best parameters i.e. *n* estimators and max depth for tree-based regressors. 3) Testing our models with 20% testing set to ensure the model can generalize to unseen data.

	Linear	LightGBM [66]	XGBoost [67]	Random Forest [68]
RMSLE	0.291	0.255	0.197	0.154

Table 3: Regressors Root Mean Square Log Error (RMSLE) for GPU utilization prediction

Model accuracy was determined via measuring regressor Root Mean Square Log Error (RMSLE)—an established measure for regression accuracy when the under-prediction error is enlarged. This is suitable for utilization prediction: whilst overestimating GPU utilization is not ideal in terms of maximizing resource efficiency, it is preferable than underestimation leading to unintended GPU over-allocation, performance interference, cost budget underestimation.

We observe that the random forest model achieves RMSLE of 0.154, and outperforms gradient boosting machine models. We postulate that this may be due to our experiments containing a large proportion of CNN models, leading to random forests better fitted towards a set of data points as they naturally have higher variance than gradient boosting methods, where boosting are composed of weak learners [69].

⁹Features are currently limited to PyTorch, we plan to integrate into Open Neural Network Exchange formatting in future work.

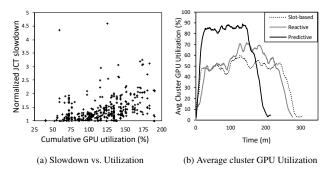


Figure 5: Case study: GPU cluster co-location scheduling

6 Case Study: Prediction-based Scheduling for DL Workload Co-location

We investigate the benefit of our proposed approach in colocation enabled DL workload scheduling (i.e. GPU sharing). While we present scheduling as a case study, the prediction engine has other applications in power management and cost modelling which we intend to expand upon in future work.

Co-location. Safe co-location of DL workloads is desirable to improve resource-efficiency, with issues in performance interference and slowdown stemming from GPU overallocation. Prior studies [10, 19] indicate that co-location impacts Job Completion Time (JCT). To reinforce these findings, we conducted an initial analysis of JCT slowdown for 276 execution combinations of co-located DL models each set to run for 5 epochs. Figure 5a shows that increases JCT correlates positively with cumulative GPU utilization with typical slowdown between 10%–200% JCT slowdown per DL model.

Experiment. We integrated the prediction engine into a prototype co-location DL scheduler, deployed within a laboratory cluster (12 x 2080 GPU cluster, AMD Ryzen 1920 x 12 Core Processor, Kubernetes 1.15.2). The scheduler uses a modified First Fit Decreasing bin-packing algorithm to maximize GPU utilization and minimize GPU over-allocation, allows three jobs maximum co-located per GPU, and perform resubmission in the event of job OOM. We proactively provide predicted GPU utilization values at job submission time. We compared our approach against slot-based (disallowed co-location) - i.e. the default kubernetes scheduler and a reactive online profiling approach, using a 1 minute period to profile in isolation until we can obtain training progress time and utilization value prior to co-location similar to [10]. Experiments were conducted using a mixture of DL workloads samples from Table 1. Each experiment scheduled 100 DL workloads to all approaches five times each. Workloads are configured to execute between 2 minutes to 2 hours by defining the appropriate epoch limit, scaled from prior work [15].

¹⁰ Normalized JCT slowdown is calculated as $\frac{T_{colo} - T_{solo}}{T_{solo}}$, where T_{solo} is	;
DL JCT in isolation and T_{colo} is DL JCT when co-located.	

	GPU Utilization (%) Avg. St. Gain		Makespan (m)		
	Avg. St.	Gain	Avg.	St.	Gain
Slot-based	43.1 16.7	-	306.9	1.15	-
Reactive	47.1 21.4	9.2%	277.6	1.72	9.5%
Proactive	69.6 26.9	61.5%	204.0	8.5	33.6%

Table 4: Preliminary performance analysis of DL schedulers

Results. As summarized in Table 4, our proactive approach achieved average 69.6% GPU utilization in comparison to slot-based (43.1%) and reactive (47.1%). This is due to reduced time waiting for an isolated machine to obtain an accurate metric using online profiling, hence increasing utilization overall. We foresee that the reactive approach will achieve improved GPU utilization in a cluster with longer running DL workloads (i.e. where profiling time is small as a proportion of overall execution time), but would still require occupying a reserved GPU that may be otherwise available to other Cloud customers. In all experiment runs, our approach achieved the lowest makespan with a 33.6% improvement against slotbased, and a 24.3% improvement over the reactive approach. We found that slot-based scheduling achieved the lowest average JCT of 1869s due to disallowing co-location, followed by prediction (2024s) and reactive (2193s).

Summary. From our preliminary study, we have found that our prediction engine appears to be promising approach to benefit DL schedulers supporting co-location, and believe that DL schedulers should encompass both reactive and proactive GPU utilization profiling together. Though we have conducted experiments on Pascal and Turing GPU architecture, we did not integrate distributed workload (i.e. AllReduce, Parameter server and workers) in our case study. We will discuss potential approach to handle distributed workload in Section 8.

7 Conclusion

Existing resource-efficient decisions for DL in the cloud made by providers and consumers are performed by understanding and exploiting workload metrics. However, they can only do so by performing online profiling. In this paper, we have proposed a prediction engine capable of predicting GPU utilization for heterogeneous DL workloads without the need for online profiling. We have identified several model features that relate to GPU utilization (most notably model FLOPs), and demonstrated prediction with RMSLE of 0.154. Based on these findings, we have experimented with several regression techniques and demonstrated the practicality of the prediction engine within a preliminary DL scheduler implementation for co-location, showing that it can be used to achieve an overall cluster GPU utilization of 69.6% in comparison to slot-based (43.1%) and conventional reactive (47.1%) approaches using online profiling.

8 Discussion

While our study of DL model utilization is promising, there are several directions that we believe would be highly interesting to the community. We note that there are DNN architectures that were excluded in this study, such as GAN and GNN. This opens an intuitive path for further feature exploration.

Hardware. It is established that accelerator performance is affected by the number of processing elements, cache size and memory bandwidth. We may be able to further generalise our approach to other GPU and accelerator architectures such as FPGAs. Note that, we have yet to establish to what extent GPU architectures affect the prediction methods needed.

DL Compilers. It is known that when executing convolution, cudnn selects the best algorithm from winograd, fft and GEMM for the layer configuration, therefore it would be interesting for our approach to pre-determine these decisions to achieve higher utilization prediction accuracy. Furthermore, existing works leverage DL compilers such as TVM [70] for computation graph optimization to reduce the number of kernels launched and reduce latency. It may be worth to consider the intermediate outputs from these compilers to extract further information.

Training Procedure. Since we shuffle and split our samples, it is possible for models within same architecture to reside within the train and test set. For example: ResNet50 - batch 64 in training set and ResNet50 - batch 256 in testing set. We believe that in our current context it is acceptable as when using AutoML to search for best hyperparameters, it is possible that a DL model will be deployed with different batch sizes. In the future, we will investigate the robustness of our approach by randomly shuffling the samples w.r.t model architecture type (i.e. all ResNet must be in the same set).

Distributed Workload. Our prediction engine was designed for single GPU DL models, as recent analysis of production cluster traces [11,71] have shown that 86.6% of all DL workloads are currently trained within a single GPU. However, it is likely that distributed DL workload will become increasingly prominent, and will result in performance bottlenecks due to network latency. By considering the intricate relationship between infrastructure i.e. Network I/O, CPU, Memory, and models impact on GPU utilization would be crucial towards achieving high performance and scalability in distributed DL training or inference.

Co-location Scheduling. Our prototype cluster scheduler has identified that there are potentially large performance gains possible via intelligent co-location of DL workload. We intend to improve upon this scheduler, and believe that optimization methods such as Mixed Integer Programming can be leveraged to derive a co-location aware optimization objective under resource constraints.

Acknowledgements

We would like to thank the anonymous HotCloud reviewers and our shepherd Arvind Krishnamurthy for their highly constructive comments and valuable feedback.

References

- [1] N. P. Jouppi, C. Young, N. Patil, D. Patterson, G. Agrawal, R. Bajwa, S. Bates, S. Bhatia, N. Boden, A. Borchers *et al.*, "In-datacenter performance analysis of a tensor processing unit," in *Proceedings of the 44th Annual International Symposium on Computer Architecture*, 2017, pp. 1–12.
- [2] X. Jia, S. Song, W. He, Y. Wang, H. Rong, F. Zhou, L. Xie, Z. Guo, Y. Yang, L. Yu et al., "Highly scalable deep learning training system with mixed-precision: Training imagenet in four minutes," arXiv preprint arXiv:1807.11205, 2018.
- [3] E. Chung, J. Fowers, K. Ovtcharov, M. Papamichael, A. Caulfield, T. Massengill, M. Liu, D. Lo, S. Alkalay, M. Haselman *et al.*, "Serving dnns in real time at datacenter scale with project brainwave," *IEEE Micro*, vol. 38, no. 2, pp. 8–20, 2018.
- [4] IBM. (2020) Gpus for cloud servers | ibm. [Online]. Available: https://www.ibm.com/cloud/gpu
- [5] Google. (2020) Cloud gpus | google cloud. [Online]. Available: https://cloud.google.com/gpu
- [6] Amazon Web Services Inc. (2020) Amazon EC2 P3 Ideal for Machine Learning and HPC - AWS. [Online]. Available: https://aws.amazon.com/ec2/instance-types/ p3/
- [7] Microsoft Corporation. (2020) Azure VM sizes
 GPU Azure Virtual Machines. [Online]. Available: https://docs.microsoft.com/en-us/azure/virtual-machines/sizes-gpu
- [8] H. Shen, L. Chen, Y. Jin, L. Zhao, B. Kong, M. Philipose, A. Krishnamurthy, and R. Sundaram, "Nexus: a gpu cluster engine for accelerating dnn-based video analysis," in *Proceedings of the 27th ACM Symposium on Operating Systems Principles*, 2019, pp. 322–337.
- [9] C. Zhang, M. Yu, W. Wang, and F. Yan, "Mark: Exploiting cloud services for cost-effective, slo-aware machine learning inference serving," in 2019 {USENIX} Annual Technical Conference ({USENIX} {ATC} 19), 2019, pp. 1049–1062.
- [10] W. Xiao, R. Bhardwaj, R. Ramjee, M. Sivathanu, N. Kwatra, Z. Han, P. Patel, X. Peng, H. Zhao, Q. Zhang

- et al., "Gandiva: Introspective cluster scheduling for deep learning," in 13th USENIX Symposium on Operating Systems Design and Implementation (OSDI 18), 2018, pp. 595–610.
- [11] M. Jeon, S. Venkataraman, A. Phanishayee, J. Qian, W. Xiao, and F. Yang, "Analysis of large-scale multitenant GPU clusters for DNN training workloads," in 2019 USENIX Annual Technical Conference (USENIX ATC 19), 2019, pp. 947–960.
- [12] K. Hightower, B. Burns, and J. Beda, *Kubernetes: up and running: dive into the future of infrastructure.* "O'Reilly Media, Inc.", 2017.
- [13] V. K. Vavilapalli, A. C. Murthy, C. Douglas, S. Agarwal, M. Konar, R. Evans, T. Graves, J. Lowe, H. Shah, S. Seth *et al.*, "Apache hadoop yarn: Yet another resource negotiator," in *Proceedings of the 4th annual Symposium on Cloud Computing*, 2013, pp. 1–16.
- [14] Q. Chen, H. Yang, M. Guo, R. S. Kannan, J. Mars, and L. Tang, "Prophet: Precise qos prediction on non-preemptive accelerators to improve utilization in warehouse-scale computers," in *Proceedings of the Twenty-Second International Conference on Architectural Support for Programming Languages and Operating Systems*, 2017, pp. 17–32.
- [15] J. Gu, M. Chowdhury, K. G. Shin, Y. Zhu, M. Jeon, J. Qian, H. Liu, and C. Guo, "Tiresias: A {GPU} cluster manager for distributed deep learning," in 16th USENIX Symposium on Networked Systems Design and Implementation (NSDI 19), 2019, pp. 485–500.
- [16] Y. Peng, Y. Zhu, Y. Chen, Y. Bao, B. Yi, C. Lan, C. Wu, and C. Guo, "A generic communication scheduler for distributed dnn training acceleration," in *Proceedings of the 27th ACM Symposium on Operating Systems Principles*, 2019, pp. 16–29.
- [17] R. Phull, C.-H. Li, K. Rao, H. Cadambi, and S. Chakradhar, "Interference-driven resource management for gpubased heterogeneous clusters," in *Proceedings of the 21st international symposium on High-Performance Parallel and Distributed Computing*, 2012, pp. 109–120.
- [18] Y. Ukidave, X. Li, and D. Kaeli, "Mystic: Predictive scheduling for gpu based cloud servers using machine learning," in 2016 IEEE International Parallel and Distributed Processing Symposium (IPDPS). IEEE, 2016, pp. 353–362.
- [19] X. Xu, N. Zhang, M. Cui, M. He, and R. Surana, "Characterization and prediction of performance interference on mediated passthrough gpus for interference-aware scheduler," in 11th {USENIX} Workshop on Hot Topics in Cloud Computing (HotCloud 19), 2019.

- [20] Amazon Web Services Inc. (2020) EC2 Instance Pricing – Amazon Web Services (AWS). [Online]. Available: https://aws.amazon.com/ec2/pricing/on-demand/
- [21] J. Park, M. Naumov, P. Basu, S. Deng, A. Kalaiah, D. Khudia, J. Law, P. Malani, A. Malevich, S. Nadathur et al., "Deep learning inference in facebook data centers: Characterization, performance optimizations and hardware implications," arXiv preprint arXiv:1811.09886, 2018.
- [22] M. Wang, C. Meng, G. Long, C. Wu, J. Yang, W. Lin, and Y. Jia, "Characterizing deep learning training workloads on alibaba-pai," *arXiv preprint arXiv:1910.05930*, 2019.
- [23] Y. Wang, G.-Y. Wei, and D. Brooks, "A systematic methodology for analysis of deep learning hardware and software platforms," in *Proceedings of Machine Learning and Systems* 2020, 2020, pp. 30–43.
- [24] Q. Chen, H. Yang, J. Mars, and L. Tang, "Baymax: Qos awareness and increased utilization for non-preemptive accelerators in warehouse scale computers," *ACM SIG-PLAN Notices*, vol. 51, no. 4, pp. 681–696, 2016.
- [25] C. Delimitrou and C. Kozyrakis, "Paragon: Qos-aware scheduling for heterogeneous datacenters," *ACM SIG-PLAN Notices*, vol. 48, no. 4, pp. 77–88, 2013.
- [26] C. Delimitrou, N. Bambos, and C. Kozyrakis, "Qosaware admission control in heterogeneous datacenters," in *Proceedings of the 10th International Conference on Autonomic Computing* ({ICAC} 13), 2013, pp. 291–296.
- [27] J. Mars, L. Tang, and R. Hundt, "Heterogeneity in "homogeneous" warehouse-scale computers: A performance opportunity," *IEEE Computer Architecture Letters*, vol. 10, no. 2, pp. 29–32, 2011.
- [28] R. Nathuji, A. Kansal, and A. Ghaffarkhah, "Q-clouds: managing performance interference effects for qosaware clouds," in *Proceedings of the 5th European conference on Computer systems*, 2010, pp. 237–250.
- [29] C. Delimitrou and C. Kozyrakis, "ibench: Quantifying interference for datacenter applications," in 2013 IEEE international symposium on workload characterization (IISWC). IEEE, 2013, pp. 23–33.
- [30] C. Delimitrou and C. Kozyrakis, "Quasar: resource-efficient and qos-aware cluster management," *ACM SIG-PLAN Notices*, vol. 49, no. 4, pp. 127–144, 2014.
- [31] D. Lo, L. Cheng, R. Govindaraju, P. Ranganathan, and C. Kozyrakis, "Heracles: Improving resource efficiency at scale," in *Proceedings of the 42nd Annual International Symposium on Computer Architecture*, 2015, pp. 450–462.

- [32] J. Mars, L. Tang, R. Hundt, K. Skadron, and M. L. Soffa, "Bubble-up: Increasing utilization in modern warehouse scale computers via sensible co-locations," in *Proceedings of the 44th annual IEEE/ACM International Symposium on Microarchitecture*, 2011, pp. 248–259.
- [33] H. Yang, A. Breslow, J. Mars, and L. Tang, "Bubble-flux: Precise online qos management for increased utilization in warehouse scale computers," *ACM SIGARCH Computer Architecture News*, vol. 41, no. 3, pp. 607–618, 2013.
- [34] Y. Zhang, M. A. Laurenzano, J. Mars, and L. Tang, "Smite: Precise qos prediction on real-system smt processors to improve utilization in warehouse scale computers," in 2014 47th Annual IEEE/ACM International Symposium on Microarchitecture. IEEE, 2014, pp. 406–418.
- [35] R. Xu, S. Mitra, J. Rahman, P. Bai, B. Zhou, G. Bronevetsky, and S. Bagchi, "Pythia: Improving datacenter utilization via precise contention prediction for multiple co-located workloads," in *Proceedings of the 19th Inter*national Middleware Conference, 2018, pp. 146–160.
- [36] R. Yang, C. Hu, X. Sun, P. Garraghan, T. Wo, Z. Wen, H. Peng, J. Xu, and C. Li, "Performance-aware speculative resource oversubscription for large-scale clusters," *IEEE Transactions on Parallel and Distributed Systems*, vol. 31, no. 7, pp. 1499–1517, July 2020.
- [37] P. Thinakaran, J. R. Gunasekaran, B. Sharma, M. T. Kandemir, and C. R. Das, "Kube-knots: Resource harvesting through dynamic container orchestration in gpu-based datacenters," in 2019 IEEE International Conference on Cluster Computing (CLUSTER). IEEE, 2019, pp. 1–13.
- [38] M. Tan and Q. V. Le, "Efficientnet: Rethinking model scaling for convolutional neural networks," *arXiv* preprint arXiv:1905.11946, 2019.
- [39] Z. Li, E. Wallace, S. Shen, K. Lin, K. Keutzer, D. Klein, and J. E. Gonzalez, "Train large, then compress: Rethinking model size for efficient training and inference of transformers," *arXiv preprint arXiv:2002.11794*, 2020.
- [40] NVIDIA. (2020) Using CUDA warp-level primitives | NVIDIA developer blog. [Online]. Available: https://devblogs.nvidia.com/using-cuda-warp-level-primitives/
- [41] Z. Guz, E. Bolotin, I. Keidar, A. Kolodny, A. Mendelson, and U. C. Weiser, "Many-core vs. many-thread machines: Stay away from the valley," *IEEE Computer Architecture Letters*, vol. 8, no. 1, pp. 25–28, 2009.

- [42] M. Sandler, A. Howard, M. Zhu, A. Zhmoginov, and L.-C. Chen, "Mobilenetv2: Inverted residuals and linear bottlenecks," in *Proceedings of the IEEE Conference* on Computer Vision and Pattern Recognition, 2018, pp. 4510–4520.
- [43] K. He, X. Zhang, S. Ren, and J. Sun, "Deep residual learning for image recognition," in *Proceedings of the IEEE conference on computer vision and pattern recognition*, 2016, pp. 770–778.
- [44] C. Szegedy, W. Liu, Y. Jia, P. Sermanet, S. Reed, D. Anguelov, D. Erhan, V. Vanhoucke, and A. Rabinovich, "Going deeper with convolutions," in *Computer Vision and Pattern Recognition (CVPR)*, 2015. [Online]. Available: http://arxiv.org/abs/1409.4842
- [45] K. Simonyan and A. Zisserman, "Very deep convolutional networks for large-scale image recognition," *CoRR*, vol. abs/1409.1556, 2014.
- [46] S. Xie, R. Girshick, P. Dollár, Z. Tu, and K. He, "Aggregated residual transformations for deep neural networks," in *Proceedings of the IEEE conference on computer vision and pattern recognition*, 2017, pp. 1492–1500.
- [47] F. N. Iandola, S. Han, M. W. Moskewicz, K. Ashraf, W. J. Dally, and K. Keutzer, "Squeezenet: Alexnet-level accuracy with 50x fewer parameters and 0.5 mb model size," arXiv preprint arXiv:1602.07360, 2016.
- [48] G. Huang, Z. Liu, L. Van Der Maaten, and K. Q. Weinberger, "Densely connected convolutional networks," in *Proceedings of the IEEE conference on computer vision and pattern recognition*, 2017, pp. 4700–4708.
- [49] N. Ma, X. Zhang, H.-T. Zheng, and J. Sun, "Shufflenet v2: Practical guidelines for efficient cnn architecture design," in *Proceedings of the European Conference on Computer Vision (ECCV)*, 2018, pp. 116–131.
- [50] M. Tan, B. Chen, R. Pang, V. Vasudevan, M. Sandler, A. Howard, and Q. V. Le, "Mnasnet: Platform-aware neural architecture search for mobile," in *Proceedings* of the IEEE Conference on Computer Vision and Pattern Recognition, 2019, pp. 2820–2828.
- [51] D. Han, J. Kim, and J. Kim, "Deep pyramidal residual networks," in *Proceedings of the IEEE Conference* on Computer Vision and Pattern Recognition, 2017, pp. 5927–5935.
- [52] Y. Chen, J. Li, H. Xiao, X. Jin, S. Yan, and J. Feng, "Dual path networks," in *Advances in Neural Information Processing Systems*, 2017, pp. 4467–4475.
- [53] A. Vaswani, N. Shazeer, N. Parmar, J. Uszkoreit, L. Jones, A. N. Gomez, Ł. Kaiser, and I. Polosukhin,

- "Attention is all you need," in *Advances in neural infor*mation processing systems, 2017, pp. 5998–6008.
- [54] F. A. Gers, J. Schmidhuber, and F. Cummins, "Learning to forget: Continual prediction with lstm," 1999.
- [55] A. Krizhevsky, G. Hinton *et al.*, "Learning multiple layers of features from tiny images," Citeseer, Tech. Rep., 2009.
- [56] S. Merity, C. Xiong, J. Bradbury, and R. Socher, "Pointer sentinel mixture models," *arXiv preprint arXiv:1609.07843*, 2016.
- [57] A. M. T. (WMT19). Shared task: Machine translation of news. [Online]. Available: http://www.statmt.org/ wmt19/translation-task.html
- [58] Y. Peng, Y. Bao, Y. Chen, C. Wu, and C. Guo, "Optimus: an efficient dynamic resource scheduler for deep learning clusters," in *Proceedings of the Thirteenth EuroSys Conference*, 2018, pp. 1–14.
- [59] A. Harlap, D. Narayanan, A. Phanishayee, V. Seshadri, N. Devanur, G. Ganger, and P. Gibbons, "Pipedream: Fast and efficient pipeline parallel dnn training," arXiv preprint arXiv:1806.03377, 2018.
- [60] H. Qi, E. R. Sparks, and A. Talwalkar, "Paleo: A performance model for deep neural networks," in *Proceedings of the International Conference on Learning Representations*, 2017.
- [61] D. Han, J. Kim, and J. Kim, "Deep pyramidal residual networks," *IEEE CVPR*, 2017.
- [62] M. Gardner, J. Grus, M. Neumann, O. Tafjord, P. Dasigi, N. F. Liu, M. Peters, M. Schmitz, and L. S. Zettlemoyer, "Allennlp: A deep semantic natural language processing platform," 2017.
- [63] A. Paszke, S. Gross, F. Massa, A. Lerer, J. Bradbury, G. Chanan, T. Killeen, Z. Lin, N. Gimelshein, L. Antiga et al., "Pytorch: An imperative style, high-performance deep learning library," in Advances in Neural Information Processing Systems, 2019, pp. 8024–8035.

- [64] H. Cai, C. Gan, and S. Han, "Once for all: Train one network and specialize it for efficient deployment," *arXiv* preprint arXiv:1908.09791, 2019.
- [65] I. Radosavovic, R. P. Kosaraju, R. Girshick, K. He, and P. Dollár, "Designing network design spaces," in *CVPR*, 2020.
- [66] G. Ke, Q. Meng, T. Finley, T. Wang, W. Chen, W. Ma, Q. Ye, and T.-Y. Liu, "Lightgbm: A highly efficient gradient boosting decision tree," in *Advances in neural* information processing systems, 2017, pp. 3146–3154.
- [67] T. Chen and C. Guestrin, "Xgboost: A scalable tree boosting system," in *Proceedings of the 22nd acm sigkdd international conference on knowledge discovery and data mining*, 2016, pp. 785–794.
- [68] A. Liaw, M. Wiener *et al.*, "Classification and regression by randomforest," *R news*, vol. 2, no. 3, pp. 18–22, 2002.
- [69] J. H. Friedman, "Stochastic gradient boosting," *Computational statistics & data analysis*, vol. 38, no. 4, pp. 367–378, 2002.
- [70] T. Chen, T. Moreau, Z. Jiang, L. Zheng, E. Yan, M. Cowan, H. Shen, L. Wang, Y. Hu, L. Ceze, C. Guestrin, and A. Krishnamurthy, "Tvm: An automated end-to-end optimizing compiler for deep learning," in *Proceedings of the 12th USENIX Conference on Operating Systems Design and Implementation*, ser. OSDI'18. USA: USENIX Association, 2018, p. 579–594.
- [71] S. Chaudhary, R. Ramjee, M. Sivathanu, N. Kwatra, and S. Viswanatha, "Balancing efficiency and fairness in heterogeneous gpu clusters for deep learning," in *Proceedings of the Fifteenth European Conference on Computer Systems*, ser. EuroSys '20. New York, NY, USA: Association for Computing Machinery, 2020. [Online]. Available: https://doi.org/10.1145/3342195. 3387555