Hello

Social Distancing Signage Pack.

Open Source Designs for Social Distancing.

With social distancing here to stay for the foreseeable future, it is time to rethink both the temporary and permanent hazard graphics.

Introduction

Please find enclosed a pack of signage which has been developed and refined as part of a research project at ImaginationLancaster to explore how visual instructions impact the effectiveness of social distancing measures.

Our signs use geometrical shapes in addition a palette of blue, green and yellow of mid tones to coordinate different instructions and information and create a fresh, friendly and confident tone.

Please feel free to use these signs in your place of work or business. You may send signs from this pack to a large format printing service with instructions on sizes for printing appropriate for your use.

If you do use these signs - please do us a favour, and post an image online with the tag **#Lancsign** so that we can track how far our signage has travelled! If you have any queries about the attached, please contact Des Fagan at Lancaster University on **d.fagan@lancaster.ac.uk**.











Disclaimer

Although we are supplying these designs as open source, it is the user's responsibility to ensure that they comply with any current law or building performance requirements and to ensure specification and installation of signage is safe, compliant and in accordance with all applicable regulations. Appropriate expert advice should always be obtained to ensure suitability of this information for your specific application.

The Authors cannot be held liable for the compliance of this information to Building Regulations. It remains the responsibility of the customer to ensure all regulations are met.

The Authors accept no responsibility or liability for any loss or damage caused to the user or any third party through any use of the drawings or related information included in this document.

Colour

Colour theory was explored to offer a new approach to hazardous signage design, by choosing a colour palette that evokes feelings of wellbeing and positivity. We believe this will help change the viewer's perception when they see social distancing signage - from something that is hazardous or dangerous to something that encourages lifestyle wellbeing.



Shape

The design is created from three shapes; a circle, octagon and triangle - each having its own purpose. Simplicity is key, allowing these shapes to create a clear, precise and approachable design. The rounded friendliness of a circle is used for general greeting messages. The universal connotation of an octagon, flags more serious instructions; whilst the form of the triangle naturally lends itself to directional messaging.



Language

The Tone Of Voice (TOV) used for the messaging part of the design is an important element, as it helps change the overall tone of the social distancing signage. Opting for a friendly and humorous tone, it creates a sense of ease and positivity. Created in a simple sans serif typeface, it also helps create approachability and clarity to the overall design.

Ready Set Go

Pull up banners [PULL]

Off the shelf size for PULL01 800mmx2000mm PAGE 27.

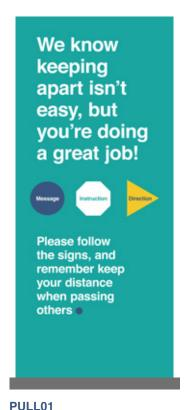
Off the shelf size for PULL02 800mmx2000mm PAGE 28.

Off the shelf size for PULL03 800mmx2000mm PAGE 29.

Off the shelf size for PULL04 800mmx2000mm PAGE 30.

Off the shelf size for PULL05 800mmx2000mm PAGE 31.

For bespoke sizes please read the instructions section.









This way to the reception desk ...

Turn right for the café and bar ...

Please keep your distance, stick to the line and use the hand sanitising stations available ...

PULL02 PULL03 PULL04 PULL05

Hanging banners [HANG]

Off the shelf size for HANG01 600mmx1200mm PAGE 32.

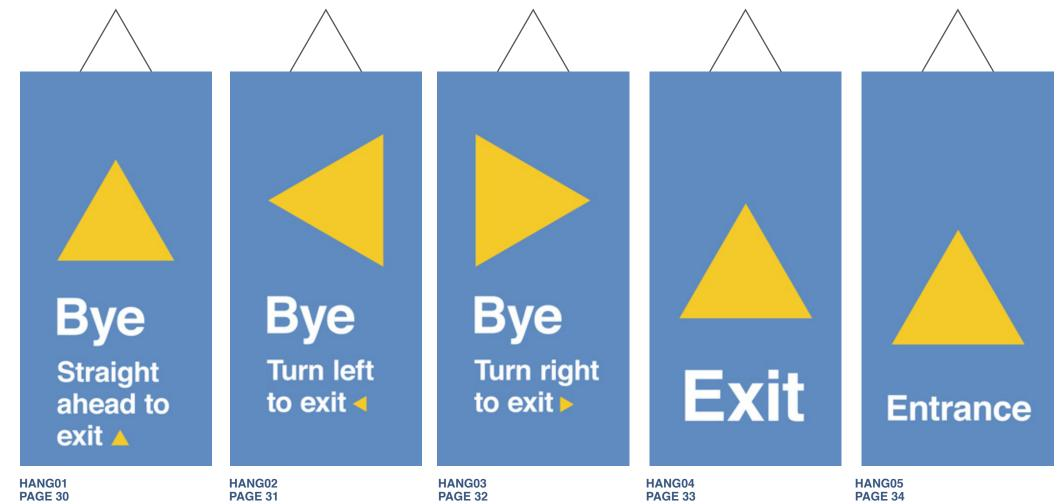
Off the shelf size for HANG02 600mmx1200mm PAGE 33.

Off the shelf size for HANG03 600mmx1200mm PAGE 34.

Off the shelf size for HANG04 600mmx1200mm PAGE 35.

Off the shelf size for HANG05 600mmx1200mm PAGE 36.

For bespoke sizes please read the instructions section.



Hanging banners [HANG]

Off the shelf size for HANG06 600mmx1200mm PAGE 37.

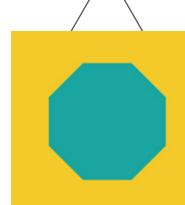
Off the shelf size for HANG07 600mmx1200mm PAGE 38.

Off the shelf size for HANG08 600mmx1200mm PAGE 39.

Off the shelf size for HANG09 600mmx1200mm PAGE 40.

Off the shelf size for HANG010 600mmx1200mm PAGE 41.

For bespoke sizes please read the instructions section.



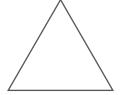
Go!

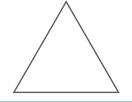
No queuing, keep walking

Keep your distance

when passing others

Keep your distance when passing others







Nice to

meet you



HANG06 HANG07

HANG08


HANG09

HANG10

Hanging banners [HANG]

Off the shelf size for **HANG11** 1350mmx140mm **PAGE 42**. Off the shelf size for **HANG12** 1400mmx600mm **PAGE 43**.

For bespoke sizes please read the instructions section.





HANG11 HANG12

Cut-out Vinyl [VIN]

Off the shelf size **VIN01** 1300mmx1300mm **PAGE 44**. Off the shelf size **VIN02** 1200mmx1200mm **PAGE 45**. Off the shelf size **VIN03** 600mmx600mm **PAGE 46**.

For bespoke sizes please red the instructions section.



Cut-out Wall and Floor Vinyls [VIN]

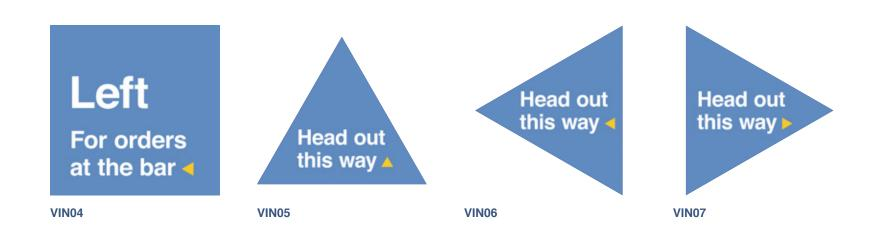
Off the shelf size VIN04 600mmx600mm PAGE 47.

Off the shelf size VIN05 300mmx300mm PAGE 48.

Off the shelf size VIN06 300mmx300mm PAGE 49.

Off the shelf size VIN07 300mmx300mm PAGE 50.

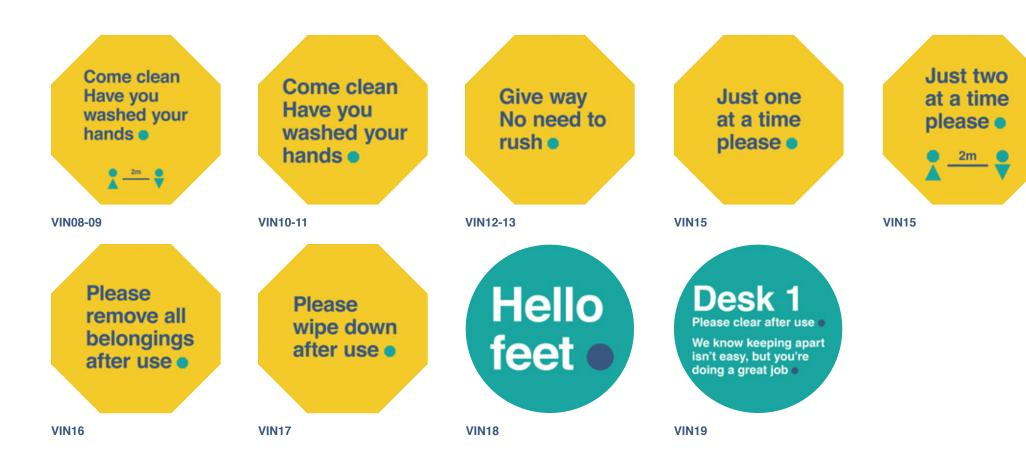
For bespoke sizes please red the instructions section.



Cut-out Wall and Floor Vinyls [VIN]

Off the shelf size VIN08 600mmx600mm PAGE 51. Off the shelf size VIN09 500mmx500mm PAGE 52. Off the shelf size VIN10 500mmx500mm PAGE 53. Off the shelf size VIN11 300mmx300mm PAGE 54. Off the shelf size VIN12 100mmx100mm PAGE 55. Off the shelf size VIN13 300mmx100mm PAGE 56. Off the shelf size VIN14 200mmx100mm PAGE 57.

Off the shelf size VIN14 200mmx100mm PAGE 58. Off the shelf size VIN15 300mmx300mm PAGE 59. Off the shelf size VIN16 300mmx300mm PAGE 60. Off the shelf size VIN17 300mmx300mm PAGE 61. Off the shelf size VIN18 300mmx300mm PAGE 62. Off the shelf size VIN19 300mmx300mm PAGE 63.



Payment and Order Cut-out Vinyls [VIN]

Off the shelf size for VIN20 1010mmx200mm PAGE 64.

Off the shelf size or VIN21 262x102mm PAGE 65.

Off the shelf size or VIN22 305x102mm PAGE 66.

For bespoke sizes please read the instructions section.

Hello again, please remember contactless payment preferred •

VIN₂0

Please pay here •

VIN21

Pick up your order here

VI22

Wall boards [BRD]

Off the shelf size BRD01 210mmx297mm PAGE 67.

Off the shelf size BRD02 210mmx297mm PAGE 68.

Off the shelf size BRD03 210mmx297mm PAGE 69.

Off the shelf size BRD04 210mmx297mm PAGE 70.

Off the shelf size BRD05 210mmx297mm PAGE 71.

Off the shelf size BRD06 210mmx297mm PAGE 72.

For bespoke sizes please read the instructions section.













BRD01

BRD02

BRD05

BRD06


Wall Boards [BRD]

Off the shelf size **BRD01** 400mmx1200mm **PAGE 73**. Off the shelf size **BRD01** 400mmx1200mm **PAGE 74**. Off the shelf size **BRD01** 400mmx1200mm **PAGE 75**.

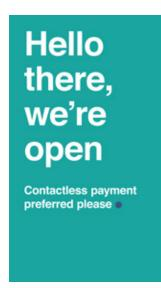
Off the shelf size **BRD01** 94mmx841mm **PAGE 76**. Off the shelf size **BRD01** 94mmx841mm **PAGE 77**.


For bespoke sizes please read the Instructions section.











BOARD01 BOARD01

BOARD01 BOARD01

Bespoke Board [DOOR]

Off the shelf size **DOOR01** 270mmx1480mm **PAGE 78**. Off the shelf size **DOOR02** 270mmx1480mm **PAGE 79**.

For bespoke sizes please read the Instructions section.



Median line [MED]

Off the shelf size for **MED01** 3" (76.2mm) width.

For bespoke sizes please read the instructions section.

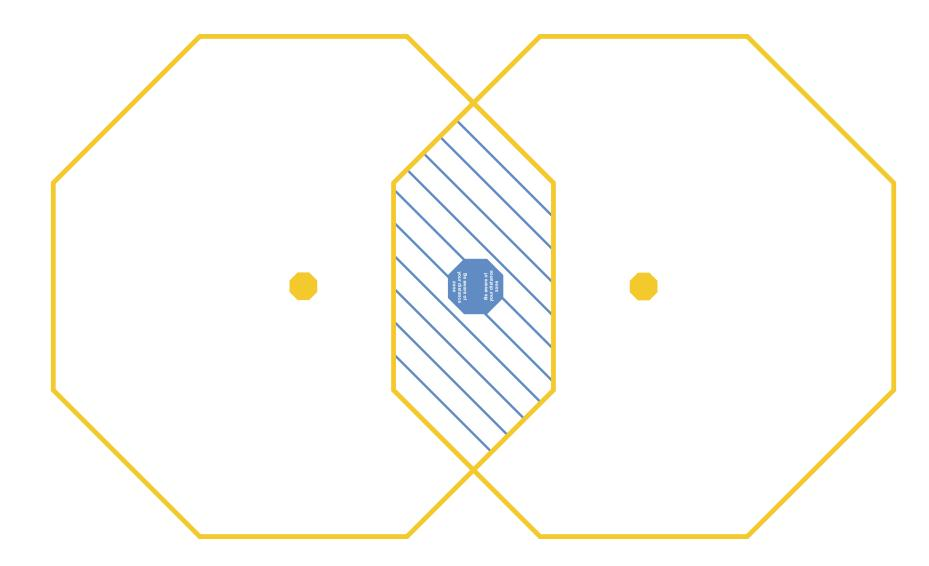
MED01

OCT01

Floor Distancing Octagons [OCT]

The design presented creates a 2m social distance zone. For bespoke sizes please read the instructions section.

For application instructions please see page 25.



Digital screen animation [SRN]

Rolling frame animation of three designs. 16:9 ratio. Off the shelf size **SRN01 PAGE 81-86**.

For bespoke sizes please read the instructions section.

Hello

Nice to see you again •

We are currently displaying a social distancing research piece, for Lancaster City.
We would love to hear your thoughts on our signage.



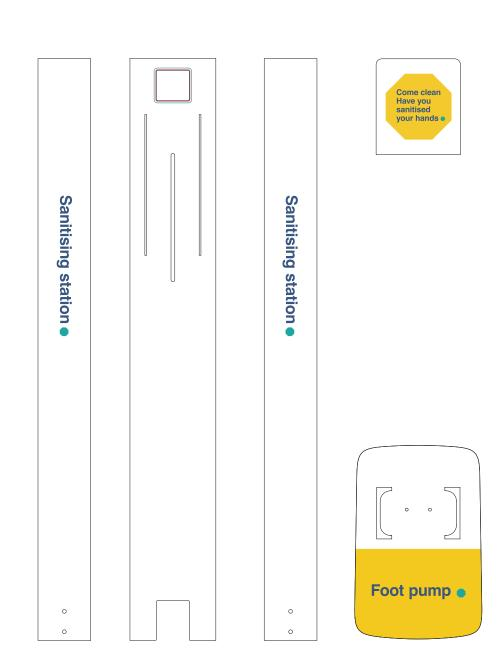
SRN01

Hand Sanitiser Foot Pump Design [PUMP]

Off the shelf size PUMP01 PAGE 80.

Design fits Triga Flow - trigaflow.com

For bespoke sizes please read the instructions section.



Instructions

If you are happy with the 'off the shelf' size, placing an order is easy. Just quote the unique reference, which can be found under each design, along with the quantity, and page number within the pdf.

However, if you would like an item bespoke to size please contact **info@washstudio.co.uk** for packaged artwork.

For the median line and lines for the floor octagons there is no artwork in this document, as these are supplied on rolls of tape.

Please note that graphic content such as colours, typefaces and icons can not be changed but directional words such as 'LEFT' and 'RIGHT' can be customised. To change these on the design please let your printers know when supplying artwork.

Example order

HANG01, quantity 3, page 27.

Instructions [Octagons]

Floor distancing octagons are a template design, which requires assembly.

The enclosed 2m hexagon requires:

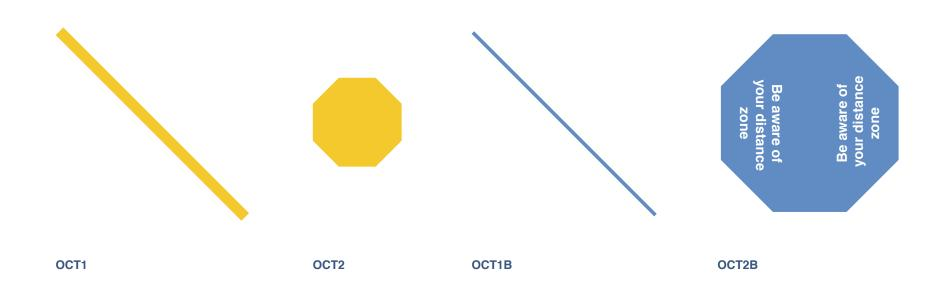
- 1. 10m length of 3" (76.2mm) yellow vinyl tape (colour reference?)
- 2. Hexagonal centre point. Off the shelf size **OCT2 PAGE 87**.

Where octagons overlap, the additional material is required:

- 1B. 15m length of 1" (25.4mm) blue tape (colour reference?)
- 2B. Overlap messaging sticker Off the shelf size OCT2B PAGE 88.

The completed design can be seen on page 21 within the pdf.

A template is needed to create these. I don't know if Paul will have this to supply.




Artwork.

We know keeping apart isn't easy, but you're doing a great job!




Please follow the signs, and remember keep your distance when passing others •



Ready Set Go

Please keep your distance and use the hand sanitising stations available



Ready Set Go

Please keep your distance, stick to the line and use the hand sanitising stations available •

This way to the reception desk

Please keep your distance, stick to the line and use the hand sanitising stations available

This way to the reception desk


Turn right for the café and bar

Please keep your distance, stick to the line and use the hand sanitising stations available



Straight ahead to exit

Bye Turn left to exit




Turn right to exit






Entrance




No queuing, keep walking




Keep your distance when passing others

Keep your cistance Dassing others e



Hello Nice to meet you



Nice two metre you today

Give way No need to rush

Please follow the signs, and remember keep your distance when passing others •



We know keeping apart isn't easy, but you're doing a great job. Thank you

We know keeping apart isn't easy, but you're doing a great job. Thank you

We know keeping apart isn't easy, but you're doing a great job. Thank you

For orders at the bar

Head out this way \triangle

Head out this way

Head out this way

Come clean Have you washed your hands



Come clean Have you washed your hands



Come clean Have you washed your nancis (

Come clean Have you washed your hands

Come clean Have you washed your hands •

Give way No need to rush

Give way No need to rush

Just one at a time please

Just two at a time please



Please remove all belongings after use

Please wipe down after use

Desk 1

Please clear after use

We know keeping apart isn't easy, but you're doing a great job

Hello again, please remember contactless payment preferred o

Please pay here o

Pick up your order here o

We know keeping apart isn't easy, but you're doing a great job!




Please follow the signs, and remember keep your distance when passing others •

Keep left

Keep right




One Way



No entry




Hand sanitising station



Turn right for orders at the bar

Please keep your space when entering the cafe.



Turn left for orders at the bar

Please keep your space when entering the cafe.

Turn right for orders at the bar

Straight ahead to exit \triangle

Please keep your space when entering the cafe.

Contactless payment preferred please

Hello there, the café and bar is open •

Contactless payment preferred please.

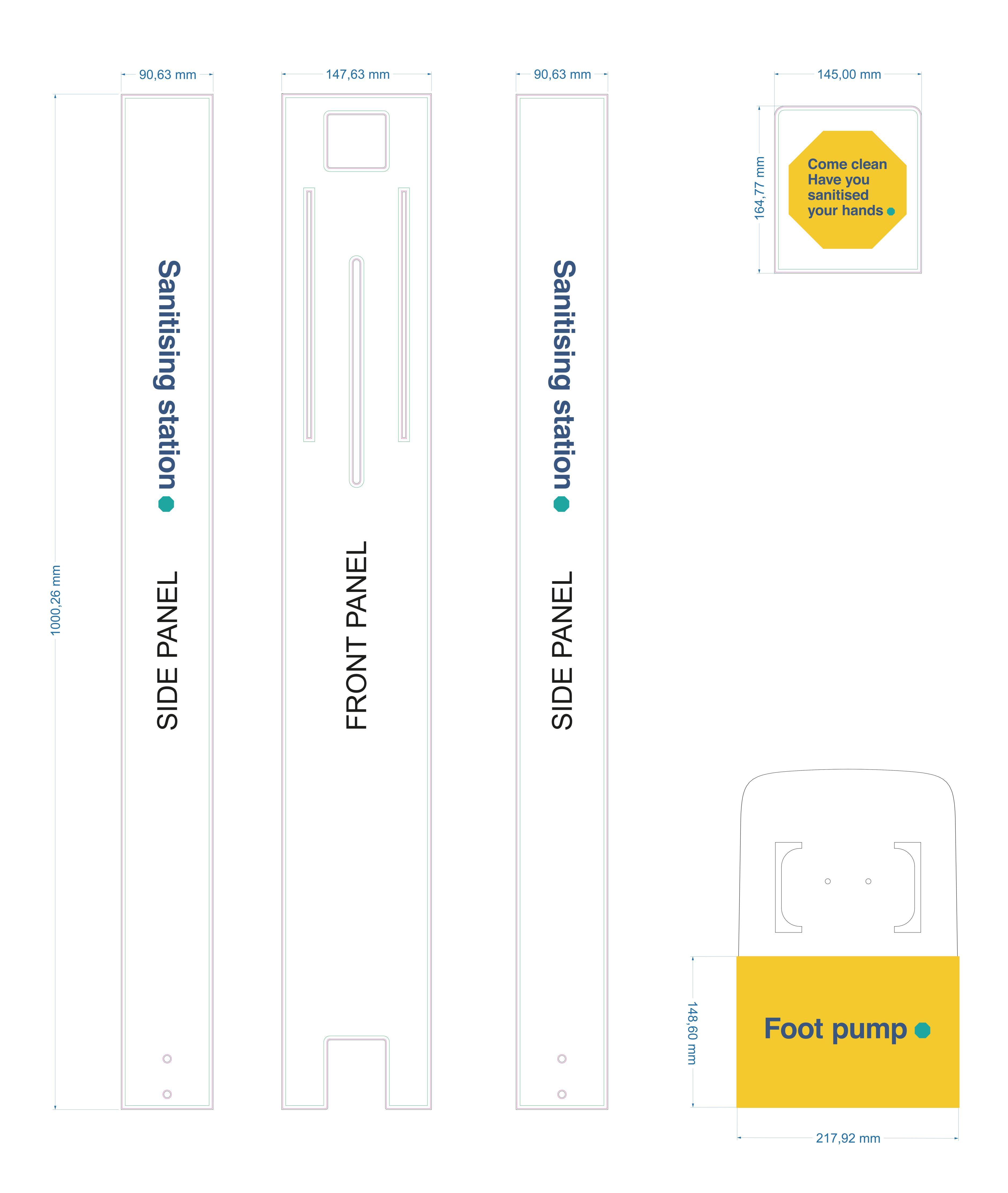
Message

Instruction

Direction

We know keeping apart isn't easy, but you're doing a great job!

Please follow the signs, and remember keep your distance when passing others •

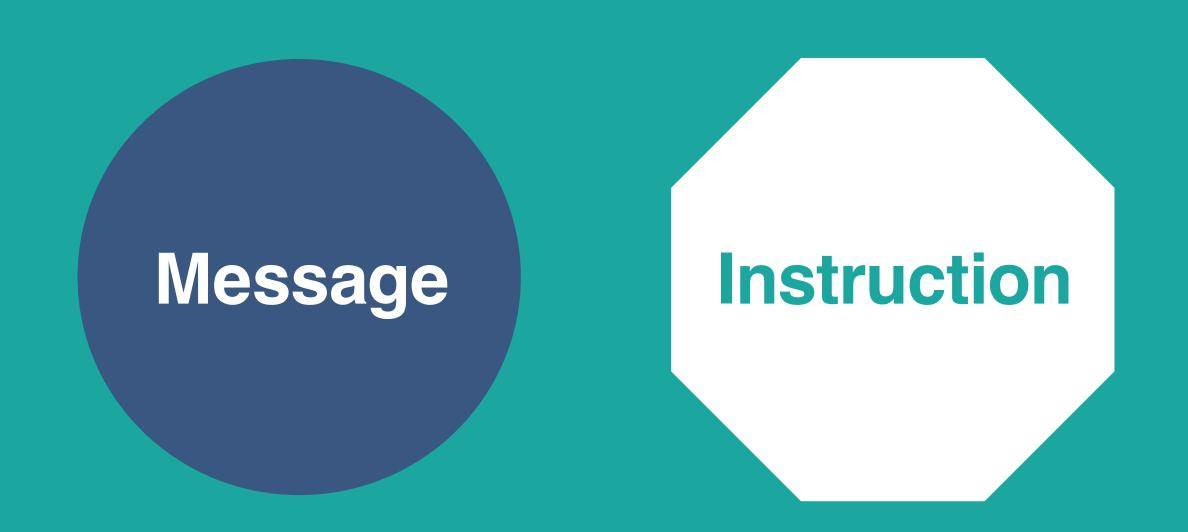


GRAPHIC TEMPLATE	ARTWORK CHECKLIST:
KEY: SAFE AREA	> ALL COLOUR CONVERTED TO CMYK > ALL RANGE UPEGG AND THEFES AT LOCARD (SITE)
UNIT SIZE TRIM SIZE	> ALL BMPS, JPEGS AND TIFF'S AT 100 DPI / 100% SIZE > FILE FORMAT: OPEN .PDF / .CDR / .EPS > BACKGROUND ARTWORK EXTENDED TO BLEED
SCALE 1:1	> ALL FILTERS / GRADIENTS FLATTENED > DO NOT PANEL / SPLIT ARTWORK

Nice to see you again •


We are currently displaying a social distancing research piece, for Lancaster City. We would love to hear your thoughts on our signage.







Direction



your distance Be aware of Zone

Vour distance Be aware of ZODE